Schmollers Jahrbuch 120 (2000), 169 – 186 Duncker & Humblot, Berlin

Changes in the Timing of First Birth in East Germany after Re-unification

By Michaela Kreyenfeld*

Abstract

When German re-unification was accompanied by a rapid decline in aggregate fertility rates, researchers particularly assigned high unemployment rates a dominant role in these changes in fertility behavior. The aim of this paper is twofold. First, we investigate changes in the timing of first births in East Germany after re-unification. Using data from the SOEP, we show that even after re-unification East Germans are younger at first birth than their West German counterparts. Second, we investigate the relationship between male and female unemployment and first birth risks. A major result is that female unemployment encourages the transition into parenthood in East Germany.

Zusammenfassung

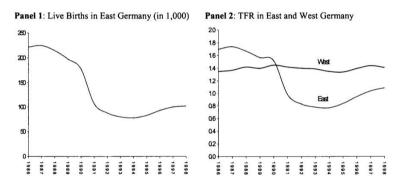
Die Vereinigung der beiden deutschen Staaten im Jahr 1990 wurde von einem bislang beispiellosen Geburtenrückgang in Ostdeutschland begleitet. Als Erklärung für diese drastischen Veränderungen im generativen Verhalten wurde oft auf die ostdeutsche Arbeitsmarktlage verwiesen. Ziel dieses Beitrags ist es, zunächst Veränderungen im Alter der Familiengründung in Ostdeutschland zu beschreiben. Auf Basis von Daten des Sozio-oekonomischen Panels (SOEP) wird gezeigt, dass auch nach der Wende ostdeutsche Frauen bei der Geburt des ersten Kindes jünger sind als westdeutsche Frauen. Darüber hinaus wird der Zusammenhang zwischen Arbeitslosigkeit und Familiengründung in Ostdeutschland analysiert. Wesentliches Ergebnis der Analyse ist, dass die Erwerbslosigkeit von Frauen einen positiven Einfluss auf den Übergang zum ersten Kind hat.

JEL-Classification: J 13, J 22

^{*} The author would like to thank Francesco Billari, Karl Brehmer, Tomas Frejka, Jan Hoem, Johannes Huinink, Hans-Peter Kohler and two anonymous reviewers for their valuable comments. The view expressed in this paper is my own. It does not necessarily reflect the view of the Max Planck Institute for Demographic Research.

1. Introduction

The fall of the Berlin Wall on November 9th, 1989 is usually equated with the breakdown of the GDR regime. Monetary union with West Germany followed in July and German re-unification in October 1990. As can be seen from Figure 1, aggregate fertility rates in East Germany declined almost immediately after German re-unification. While there were still 180,000 births in 1990, there were only 110,000 a year later. This is a drop by about 40 percent over the period of a single year. The Total Fertility Rate (TFR), which is a more accurate account of the population at risk of childbirth, displays a similar pattern. The TFR in East Germany dropped from 1.5 in 1990 to 1.0 in 1991, and reached its lowest level of 0.8 in the years 1992 to 1995.



Source: Statistisches Bundesamt (1999).

Figure 1: Birth Rates in East and West Germany

The decline in birth rates has caused an extensive discussion about the determinants of these rapid and drastic changes. The hypothesis that is perhaps discussed most is the idea of a "crisis phenomenon." Eberstadt (1994: 150) views the East German fertility decline as a "demographic shock". He argues that fertility rates in East Germany "register a profound and broadly felt lack of confidence in the economic future." In a similar fashion, Fleischhacker (1994: 43) describes fertility decline after re-unification as the result

¹ There are certainly other aspects, which are also discussed in this context. The most often cited reasons for an early first birth in former East Germany are presumably East German housing policies, the East German 'marriage loan', the public provision with day care, generous leaves for mothers with sick children etc. (for a detailed overview, see Cromm 1998). Schaich (1998) relates low East German birth rates to an increase in consumption opportunities after unification. Other authors observe a loss of a "family orientated life style" and an emergence of a "post modern" family structure (see e.g., Beck-Gernsheim 1997).

of a severe economic crisis comparable to the post-war periods. Witte and Wagner (1995: 395) do not speak of a shock experience, but they still argue that "there is no reason to expect the total fertility rate in the East to rebound to the level found in the West." Unfavorable labor market constraints, i.e. high unemployment rates, are expected to keep East Germany's fertility rate below West German levels.

Timing or Quantum?

One of the most striking features of the discussion about the "East German fertility crisis" is that it concentrates largely on finding an explanation for a "fertility decline", generally using the annual TFR as an indicator. It is well known among demographers that the (commonly used) TFR is highly subject to misinterpretation (Bongaarts/Feeney 1998). It not only fails to differentiate between births of different orders but, most importantly, it obscures the difference between "tempo" and "quantum effects" of fertility. A decline in the TFR might indeed be related to a decline in life-time fertility, but it might just as well be related to a postponement of motherhood.

Compared to other European countries, the mean age at childbirth was relatively low in East Germany. In 1989, the mean age at childbirth was 24.7 (for first births: age 22.7, for second births: 26.3) (Bundesinstitut für Bevölkerungswissenschaft 1999). In West Germany, the age at childbirth is rather high in a cross-national comparison. In 1989, the mean age at childbirth in West Germany was 28.3 for all parities (Statistisches Bundesamt 1999). The considerable difference in age at childbirth between East and West Germans is rather crucial for understanding an "East German fertility decline". Even if East Germans did temporarily stop having a child during the upheavals of German re-unification, East German women were still young enough to postpone childbearing to a later phase in their lives without reaching the social and biological limits of fertility (or West German levels).

One of the most interesting questions might therefore be whether the decline in the TFR indeed indicates "quantum effects" or if it is related instead to a postponement of childbirth in the individual life course. A simple

² It should be noted that there are several authors who argue that changes in the timing of first birth might be an important factor in the drop in the TFR after re-unification (e.g. Conrad/Lechner/Werner 1996: 339, Dorbritz 1997: 239, Schultz/Wagner/Witte 1993: 13). However, to our knowledge, there is little empirical research on changes in the timing of first birth after re-unification. An exception is e.g. the study by Sackmann (1999). His analysis is however restricted to a sample of East Germans from Rostock and Leipzig who have a vocational training certificate or a college degree.

method to detect changes in the timing of parenthood is the use of cohort fertility rates. However, German vital statistics only provide births by orders in the current marital union. With almost half of all births being outof wedlock in East Germany, vital statistics are of limited value when analyzing changes in the timing of childbirth in East Germany after re-unification (Statistisches Bundesamt 1999). The aim of this paper is twofold. First, we use survey data to describe the timing of first births for different East German birth cohorts before and after re-unification. Second, we investigate whether the negative correlation between high unemployment and low fertility rates also holds true on the micro level. In other words: Does unemployment induce a postponement of first birth in East Germany?

This paper is structured in the following manner. In the first part, we discuss some general features of the East German labor market before and after re-unification. In the second part, we discuss the general framework that relates female and male unemployment and child timing decisions. The third part comprises the empirical analysis. This part consists of two sections. In the first section, we simply describe the timing of first birth of different East German birth cohorts before and after German re-unification (using simple Kaplan-Meier survival curves). The second section comprises the multivariate analysis, where we analyze the impact of male and female unemployment on first birth risks in East German after German re-unification (using an event history model).

2. The East German Labor Market

It is often believed that there is no real dichotomy between a "free market system" on the one hand and a centrally planned economy on the other (Szydlik 1994: 200). Government intervention is prevalent in any society. Conversely, there is also room for free choice in a centrally planned economy. Nevertheless, it is indisputable that in a centrally planned economy like the former East Germany government intervention was rather encompassing. The production of goods and services was largely governed by 'plan'. Firms were mostly publicly owned, wages and prices were centrally set. Labor market mobility was severely restricted, i.e. upward mobility was very much constrained by predetermined career paths, internal labor market restricted job mobility and the statutory right to work insured against unemployment (Solga/Konietzka 1999, Grünert/Karl 1997, Sackmann/Wingens 1996).

With German re-unification, the set-up of the East German labor market drastically changed. In the subsequent years, East Germans witnessed a thorough "restructuring" of the labor market, i.e. closures of firms and with

it dismissals of workers on a large scale. This means that East Germans not only lost the predictability of their career paths that they were used to in the former East Germany. They were also at greater risk of experiencing unemployment, change of jobs or unstable employment conditions than their West German counterparts. Empirical analysis reveals that almost half of all East Germans males experienced some time of unemployment or some time of job creation programs in the immediate period after re-unification (Bielinski/Brinkmann/Kohler 1995). Panel 1 in Figure 2 displays male unemployment rates for the period 1991 to 1999 in East and West Germany. In 1991, unemployment rates were on a still moderate level in East Germany. However, with the cut back of job creation programs, unemployment rates increased well above West German levels in the subsequent years.

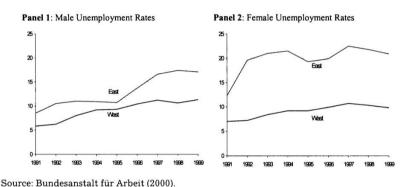


Figure 2: Unemployment Rates 1991 - 1999

Concerning female employment, there is consistent empirical evidence that the restructuring of the East German labor market has particularly "disrupted" the working careers of women. East German women were at a higher risk of unemployment and they had lower chances of returning to the labor market after being unemployed than their male counterparts (e.g., Diewald/Mayer/Solga 1999, Engelbrech/Reinberg 1997, Holst/Schupp 1995). Similar to their male counterparts, women without formal qualifications were the ones most likely to become unemployed. In 1995, about half of all East German women without any formal qualifications were unemployed, while on the other hand there was only little unemployment (about 5 percent) among East German women with a college degree. Engelbrech and Reinberg (1997: 11) even speak of a polarization among East German women, with highly qualified employed women on the one hand, and non-working women without sufficient formal qualifications on the other.

3. Theoretical Considerations

From the perspective of neoclassical theory, there are at least two factors connecting fertility and employment. First, children are expected to cost a substantial amount of money, which is generally acquired through participating in the labor market (Turchi 1975). Second, rearing children is a time-intensive activity, which therefore competes with time one could otherwise spend in gainful employment (Becker 1993, Hirschman 1994). If one assumes the traditional division of labor in the household (i.e., the man is responsible for providing for the family and the woman for childrearing) this yields two straightforward hypotheses on the relationship between unemployment and fertility. On the one hand, male unemployment should have a postponing effect on childbirth. In times of unemployment the male "bread-winner" is hardly able to support a family and the couple should therefore postpone parenthood until the husband has returned to gainful employment. Female unemployment, on the other hand, should encourage couples to have children. Female unemployment reduces the time costs of having children, which makes it reasonable for a woman to give birth when she experiences unemployment (Butz/Ward 1979, Zimmerman/DeNew 1990).

Career Planning and Fertility

One might argue that the standard neoclassic framework is rather myopic in that it does take into consideration the fact that the decision to have a child involves a longer time perspective. During times of unemployment, the opportunity costs of having children are low. However, childbirth usually requires a longer time of absence from the labor market than a woman would have otherwise spent unemployed. Most importantly, fertility decisions and childbirth are separated by nine months. Furthermore, a mother is not able to return to the labor market immediately after giving birth to a child. In Germany, mothers are prohibited from working during the first eight weeks after childbirth. In addition, when the child is still very young parents might be less willing to put their children in day care. The longer a woman is not involved in the labor market after childbirth, however, the greater her chances of experiencing a devaluation of her human capital and the lower her chances of a smooth return to the labor market. In other words, if a woman decides to have a child while being unemployed, she will most likely be absent from the labor market substantially longer than the period of unemployment would normally have lasted. It is most likely that she will experience a devaluation of her human capital, which will reduce her chances of resuming employment.

If, on the other hand, a woman decides to have a child while she is in regular employment, she has a far better chance of returning to the labor market after childbirth. In Germany, a woman who is employed before the birth of her child is entitled to take advantage of maternity leave regulations, which entail the guaranteed right to return to her job up to three years after the birth of a child. Given this institutional setting, one would expect women to first search for a stable employment situation, which then facilitates a smooth return to their previous employment after childbirth. From this perspective, female unemployment should have a postponing effect on a first birth (see e.g., Adler 1997).

Labor Market Discouragement and Fertility

The line of reasoning sketched above assumes that unemployment has a postponing effect on childbirth due to a woman's career-planning motives. It implicitly assumes that women have a desire to bring their employment and fertility "careers" into synch with each other. Friedman, Hechter and Kanazawa (1994: 382 ff.) challenge this line of reasoning with a set of rather provocative hypotheses. They basically argue that, in contemporary societies, women face a choice between an employment career and a "career" as mother and housewife. Although women might wish to pursue an employment career, bleak employment prospects might discourage them from doing so. Women then respond to their unfavorable employment prospects by choosing the secure and predictable career of a mother and housewife instead. Similar to the standard neoclassic framework, female unemployment has an accelerating impact on childbirth in this framework. However, the choice to have a child is not a short-term decision influenced solely by the opportunity costs of child-rearing. Rather, it is a long-term decision which encompasses the future employment situation.

Unemployment and Fertility in East Germany

To summarize our line of thought: the neoclassic framework postulates a negative correlation between male unemployment and fertility and a positive one for female unemployment and fertility. In the case of female unemployment, we have characterized the standard neoclassic framework as rather myopic, because it does not take into account the long-term costs of opting for parenthood when a woman experiences unemployment. We have argued that one would more likely expect a woman to first search for a stable employment situation before she opts for parenthood. This assures her the right to return smoothly to her job after childbirth, thus guarantee-

ing a continuous employment career. This argument takes for granted, however, that East German women seek an employment career. In principle, this fits the East German situation very well. East German women are often described as being more attached to an employment career than their West German counterparts (Trappe 1995). When they become unemployed, they are more active in seeking new employment. If they are working part-time, they express a greater desire to work full-time (e.g. Holst/Schupp 1996). This high level of "labor market attachment" on the part of most East German women is severely constrained, however, by rather discouraging labor market constraints, e.g., high female unemployment rates, low chances of entering the labor market once unemployed, high risks of downward status mobility after unemployment. In line with Friedman, Hechter and Kanazawa (1994), one might interpret a negative impact of female unemployment on fertility as a "labor market discouragement" of unemployed East German women.

4. Empirical Analysis

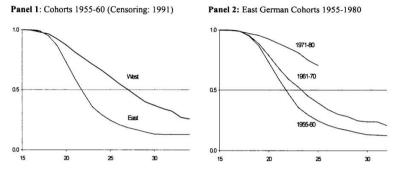
The empirical analysis consists of two parts. First, we describe the timing of first birth in East Germany before and after re-unification, using simple Kaplan-Meier survival curves. Second, we analyze the impact of male and female unemployment on first birth risks after German re-unification, using a piecewise constant model (see e.g. Blossfeld/Rohwer 1995). We use data from the German Socio-Economic Panel (SOEP) of the year 1998. The analysis is restricted to East and West Germans of the birth cohorts 1955 to 1980. To reduce the heterogeneity of the comparison group, foreign nationals are excluded. Furthermore, individuals with missing information on the key variable (i.e. the birth biography) are also omitted. Altogether, the sample comprises 1,367 East German women, who gave birth to 780 children before censoring (and 2,536 West German women who gave birth to 1,086 children).

Description of Survival Curves

In Figure 3 (Panel 1), the survival curve for the transition to first birth for the birth cohorts 1955 – 1960 is displayed. The date of censoring is the be-

³ For readers who are familiar with the structure of the SOEP: We only use sample A and C. Furthermore, we exclude all (other) foreigners and ethnic German migrants from the analysis. We only use women who realized at least one interview. Finally, we omit all respondents with missing birth biographies (63 cases) and all respondents who report that they gave birth before age 17 (8 cases).

ginning of the year 1991. As expected, the mean duration until first birth is significantly lower in the German Democratic Republic (GDR). At the age of 22, about 50 percent of all East German women have already had a first birth. In West Germany, the median age is more than five years higher.



Note: (1) Method: Kaplan-Meier survival curves (2) Time scale: age of woman (3) Source: SOEP.

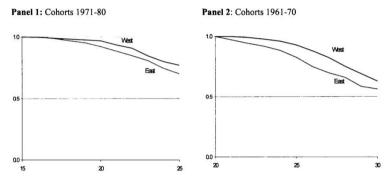
Figure 3: Transition to First Birth by Birth Cohorts

The crucial question is how East Germans changed their timing of first birth after German re-unification. For descriptive purposes, we make a distinction between "Pre-Re-unification Cohorts", "Re-unification Cohorts" and "Post-Re-unification Cohorts". "Pre-Re-unification Cohorts" (1955 – 60) almost exclusively gave birth before re-unification. The "Re-unification Cohorts" (1961 – 1970) gave first birth before or after German re-unification. "Post-Re-unification Cohorts" (1971 – 80) entered child-bearing age after 1990 (disregarding women who gave birth at age 18 or earlier). In Panel 2 of Figure 3, the survival curves for the different East German birth cohorts are displayed. The major findings from the survival curves can be summarized as follows:

- The "Post-Re-unification Cohorts" clearly display a different pattern in the transition to first birth compared to the "Pre-Re-unification Cohorts". The expected difference in the median duration time until first birth will amount to about four to five years between the two comparison groups. (We are unable to report a median duration time until first birth yet. If one compares, however, the age when 30 percent of the "Re-unification Cohorts" and the "Pre Re-unification Cohorts" had their first child, one observes a five-year age difference.)
- This poses the question whether the "Post-Re-unification Cohorts" are
 displaying a similar timing pattern as their West German counterparts. A
 comparison with the same West German cohorts (Figure 4, Panel 1) does
 however not support this hypothesis. East Germans of the "Post Re-unifi-

cation Cohorts" are still younger at first birth than comparable West German cohorts.

- Members of the "Re-unification Cohorts" (1961-1970) mostly gave first birth before German re-unification. However, those childless at the time of German re-unification are still younger at first birth in the subsequent years than their West German counterparts (Figure 4, Panel 2).
- In 1998 (respectively the date of censoring), about 80 percent of the East German "Re-unification Cohorts" already had their first child. Among the West Germans, this ratio amounts to around 60 percent (the West German curve is not displayed).



Note: (1) Method: Kaplan-Meier survival curves (2) Time scale: age of woman (3) Populations: only respondents, who were childless in the beginning of the year 1991 (4) The survival curves are tested for equality using a Peto-Test (see e.g., Kleinbaum 1996: 6). In both panels, they are significantly different from one another on the 5 percent level (5) Source: SOEP.

Figure 4: Transition to First Birth, (only women, who are childless in 1991)

To summarize so far: Timing or Quantum?

In the beginning of this paper, we have argued that the drop in the TFR in East Germany after re-unification is mostly interpreted in the sense that East Germans have stopped child bearing. Our results suggest that the fluctuations in the TFR after re-unification in East Germany will most likely be due to substantial changes in the age at childbirth. However, we are unable to answer this question completely. First, we only address the transition to first birth in our analysis. Second, we are unable to ascertain the extent of "quantum effects" yet. Since we are dealing with first births, this is the ratio of childlessness. In former East Germany, the ratio of childlessness (measured at age 35) amounts to about 8 percent (Bundesinstitut für Bevölkerungswissenschaft 1999). In West Germany, the ratio of childlessness

amounts to around 20 to 30 percent for birth cohorts born after 1955 (Dorbritz and Schwarz 1996: 234). Whether there will be an increase in child-lessness compared to the former East Germany can simply not be assessed yet. East Germans of the "Re-unification Cohorts" have not reached the biological (and social) limits of fertility in 1998. However, a comparison of East and West German "Re-unification Cohorts" already reveals an important aspect. In 1998, 80 percent of the East German "Re-unification Cohorts" already had a first child. This applies to only 60 percent of their West German counterparts. Considering further that the ratio of childlessness in West Germany will most likely surpass 20 percent, there is good reason to believe that the East German "Re-unification Cohorts" will eventually display a lower ratio of childlessness than their counterparts in the West.

Multivariate Analysis

In the following, we address the question whether the correlation between unemployment and fertility we observe on the macro level also holds true on the micro level. In other words: Does unemployment have a postponing effect on first birth risks in East Germany after re-unification? We use a piecewise constant model.⁴ We exclude the period before re-unification, since unemployment virtually did not exist at that time. Furthermore, we simply do not have accurate information on the employment status of the East German sample for this time period. For this analysis, we only use East and West Germans of the birth cohorts 1961–1980. Altogether there are 687 East German women in the remaining sample, for which we observe 144 births (and 1,584 West German women with 331 births).

The dependent variable in this model is the age of a woman measured in months since the year she turned age 15. The major independent variable is the activity status of the woman and her partner. We make a distinction by (1) unemployment, (2) education, (3) full-time employment and (4) part-time employment. It should be noted that we use monthly information on the activity status of the woman, however, for the cohabiting partner we only have annual activity information at our disposal. It is clearly a drawback that we do not have monthly activity information for the male partner. On the other hand, using annual information, we are able to distinguish the employment status of the male partner in a more sophisticated manner. We distinguish (1) regular full-time employment, (2) unemployment, (3) education and (4) non-regular employment. The latter includes part-time employment, short

⁴ We use the computer software Transition Data Analysis (TDA 6.3) (Rohwer/Pötter 1999). To aggregate activity spells, we use the program NEWSPELL (version 1.2) (Pischner 2000).

work, temporary leave (*Freistellung*), marginal employment and term-limited working contracts (including job creation programs). Furthermore, we control for whether the male partner has changed jobs within the last year. Other controlling variables in the regression are: the educational status (distinguished by no degree, vocational degree and college degree as time-variant covariates) and a binary variable for whether the partner is living in the same household. To allow the covariates to have an impact on the decision to become pregnant, the date of birth is backdated by nine months.

We first estimate a simple model, where we control solely for the activity status of the woman. In the second model, we investigate the impact of female unemployment on first birth risks in more detail. We use several specifications, i.e. we distinguish between short and long term unemployment (respectively more or less than three months of unemployment). Furthermore, we allow the activity status to have a different impact for women with and without formal educational qualifications. In the last model, we add the partner's characteristics to the regression. The results are displayed in Table 1-3 in the Appendix. They can be summarized as follows:

- Female unemployment has a strong positive impact on first birth risks in East Germany. However, when one distinguishes between long (more than three months) and short-term unemployment (three months and less), only the former retains a significant and strong effect.
- Adding on the educational characteristics of the woman, the impact of
 unemployment almost vanishes. This suggests that the positive impact of
 unemployment is largely transmitted through educational attainment. An
 interaction of the unemployment variable with "no degree" reveals that
 only for women without any formal qualifications, unemployment has a
 strong positive impact on first birth risks.
- Male unemployment has a negative but insignificant impact on first birth risks after re-unification in East Germany. Other employment characteristics of the male partner (e.g. a change of job or a non-regular employment contract) have no sizeable impact.

5. Concluding Remarks

When German re-unification was accompanied by a rapid decline in aggregate birth rates, researchers particularly assigned high unemployment

⁵ For this analysis, we group part-time and full-time employment into one category. Furthermore, we group women with a vocational and a college degree into one category. Nevertheless, it should be noted that an interaction of the activity status and "no degree" produces rather sparse matrices. For the combination "unemployment" and "no degree", there are only 24 respondents (and 247 person months at risk).

rates a dominant role in these changes in fertility behavior. The aim of this paper was to highlight two aspects:

- First, we compared East and West German fertility patterns after re-unification using cohort data. From this perspective, the East German situation does not look like a "fertility crisis" at all. Compared to their West German counterparts, East Germans are still younger at first birth after re-unification.
- Second, the correlation of high unemployment rates and low fertility rates on the macro level does not necessarily transfer to the micro level.
 For female unemployment, we even find a strong positive impact on first birth risks

Thus, there are several restrictions to be named. We argue that the rapid decline in the TFR after re-unification will most likely relate to substantial changes in the timing of parenthood. The drastic increase in the age at first birth, which we observe in our analysis makes this reasoning very likely. This finding should, however, not play down the fact that the annual number of births in the period 1990 - 1995 is at alarming low levels in East Germany. This will certainly entail far-reaching consequences. One of the immediate consequences that can already be seen, is the cut back in the social infrastructure (such as a downsizing in the slots in schools and in public day care). Furthermore, it should be noted that we focus solely on changes in the timing of first births in our study. An analysis of higher parity births is however constrained by insufficient sample sizes. It should also be noted that we are unable to assess quantum effects yet. Given that our data is censored in 1998, this is simply too early to estimate the final ratio of childlessness among the "Re-unification Cohorts". Nevertheless, comparing the ratio of childlessness among East and West Germans of the "Re-unification Cohorts" in the year 1998, there is good reason to believe that East German "Re-unification Cohorts" will eventually encounter a lower ratio of childlessness compared to their West German counterparts.

In the second part of the empirical analysis we addressed the correlation between unemployment and the timing of childbirth in East Germany. One major aspect we highlighted in our analysis is that the macro correlation between high unemployment rates and low fertility rates which has been observed in East Germany since re-unification (and also in other former Communist countries) does not necessarily transfer to the micro level. We do not find any sizeable impact of male unemployment on first birth risks in East Germany after re-unification. However, we cannot rule out that our results relate to the crude indicator we used for male employment. For females, where we had an accurate measure at our disposal, we find a strong accelerating impact of unemployment on first birth risks. If we distinguish unem-

ployment states further, we find that the positive impact of unemployment on first birth risks mainly holds for women who experience long-term unemployment and women who do not have any formal qualifications. Whether this can be interpreted as a labor market discouragement of East German women, who face small chances of succeeding in the labor market, certainly demands further investigations.

References

- Adler, M. A. (1997): Social change and decline in marriage and fertility in eastern Germany. Journal of Marriage and the Family 59 (1): 37–49.
- Beck-Gernsheim, E. (1997): Geburtenrückgang und Kinderwunsch die Erfahrung in Ostdeutschland. Zeitschrift für Bevölkerungswissenschaft 22: 59 71.
- Becker, G. S. (1993): A treatise on the family. Enlarged edition. Cambridge (Massachusetts).
- Bundesinstitut für Bevölkerungswissenschaft (1999): Altersspezifische Geburtenziffern für Ostdeutschland für den Zeitraum 1952–1988. Wiesbaden. (provided by Jürgen Dorbritz).
- Bielenski, H. / Brinkmann, C. / Kohler, B. (1995): Erwerbsverläufe seit der Wende in Ostdeutschland: Brüche und Kontinuitäten. IAB Werkstattbericht (6).
- Blossfeld, H. P. / Rohwer, G. (1995): Techniques of Event History Analysis. Mahwah.
- Bongaarts, J. / Feeney, G. (1998): On the quantum and tempo of fertility. Population and Development Review 24 (2): 271 291.
- Butz, W. P. / Ward, M. P. (1979): The emergence of countercyclical U.S. fertility. American Economic Review 69 (3): 318 328.
- Conrad, C./Lechner, M./Werner, W. (1996): East German fertility after re-unification: crisis or adaptation? Population and Development Review 22 (2): 331–358.
- Cromm, J. (1998): Familienbildung in Deutschland: soziodemographische Prozesse, Theorie, Recht und Politik unter besonderer Berücksichtigung der DDR. Opladen and Wiesbaden.
- Diewald, M./Mayer, K. U./Solga, H. (1999): Transitions to post-communism in East Germany: Worklife mobility of woman and men between 1989 and 1993. Acta Sociologica 42 (1): 35-53.
- Dorbritz, J. (1997): Der demographische Wandel in Ostdeutschland Verläufe und Erklärungsansätze. Zeitschrift für Bevölkerungswissenschaft 22 (1): 239 268.
- Dorbritz, J. / Schwarz, K. (1996): Kinderlosigkeit in Deutschland ein Massenphänomen? Analysen zur Erscheinungsformen und Ursachen. Zeitschrift für Bevölkerungswissenschaft (21) 3: 231–261.
- Eberstadt, N. (1994): Demographic shocks after communism: Eastern Germany, 1989–93. Population and Development Review 20 (1): 137–151.
- Engelbrech, G./Reinberg, A. (1997): Frauen und Männer in der Beschäftigungskrise der 90er Jahre. IAB Werkstattbericht (11).

- Fleischhacker, J. (1994): Im Westen stabil im Osten instabil. Die ostdeutsche Bevölkerungsbewegung im Umbruch. Forum, demographie und politik (6): 31 52.
- Friedman, D. / Hechter, M. / Kanazawa, S. (1994): A Theory of the Value of Children. Demography 31 (3): 375-401.
- Grünert, H./Karl, A. (1997): Beschäftigungssystem und Arbeitsmarkt in der DDR. Opladen.
- Hirschman, C. (1994): Why fertility changes. Annual Review of Sociology 20: 203 233.
- Holst, E./Schupp, J. (1995): Aspekte der Arbeitsmarktentwicklung in Ostdeutschland. DIW-Wochenbericht (23): 1-17.
- Holst, E./Schupp, J. (1996): Erwerbstätigkeit von Frauen in Ost- und Westdeutschland weiterhin von steigender Bedeutung. DIW-Wochenbericht (28): 461–469.
- Kleinbaum, D. G. (1996): Survival Analyis. New York.
- Pischner, R. (2000): Documentation of the Program Newspell (Version 1.2). In: SOEP 1984 1998. (CD-Rom).
- Rohwer, G. / Pötter, U. (1999): TDA User's Manual. Ruhr-Universität Bochum.
- Sackmann, R. (1999): Ist ein Ende der Fertilitätskrise in Ostdeutschland absehbar?
 Zeitschrift für Bevölkerungswissenschaft 24 (2): 187 211.
- Sackmann, R./Wingens, M. (1996): Berufsverläufe im Transformationsprozeß. In: Diewald, M. (et al.) (eds.): Zwischenbilanz der Vereinigung. Opladen: 11–88.
- Schaich, E. (1998): Der Geburteneinbruch in den neuen Bundesländern seit 1990 einige Hypothesen zu seiner Erklärung. Jahrbücher für Nationalökonomie und Statistik 217 (1): 93 107.
- Schulz, E. / Wagner, G. G. / Witte, J. C. (1993): Gegenwärtiger Geburtenrückgang in Ostdeutschland läßt mittelfristig einen "Babyboom" erwarten. DIW Diskussionspapier (84).
- Solga, H. / Konietzka, D. (1999): Occupational matching and social stratification. European Sociological Review 15 (1): 25 47.
- Statistisches Bundesamt (1999): Bevölkerung und Erwerbstätigkeit. Gebiet und Bevölkerung. Fachserie 1 Reihe 1. Wiesbaden.
- Szydlik, M. (1994): Incomes in a planned and a market economy: the case of the German Democratic Republic and the 'former' Federal Republic of Germany. European Sociological Review (10) 3: 199–217.
- Trappe, H. (1995): Emanzipation oder Zwang? Frauen in der DDR zwischen Beruf, Familie und Sozialpolitik. Berlin.
- Turchi, B. A. (1975): The demand for children. The economics of fertility in the United States. Cambridge.
- Witte, J. C. / Wagner, G. G. (1995): Declining fertility in East Germany after Re-unification: a demographic response to socioeconomic change. Population and Development Review 21 (2): 387 397.
- Zimmermann, K. F. / DeNew, J. (1990): Arbeitslosigkeit und Fertilität. In: Felderer, B. (ed.): Bevölkerung und Wirtschaft. Berlin: 95 109.

Appendix

Table 1

First Birth Risks in East and West Germany after Re-unification (Model I)

	Ea	ast Germ	ans	W	est Germ	ans
	b	exp(b)	t	b	exp(b)	t
Baseline (age)						
15-20	-3.69	0.025		-4.34	0.013	
20-24	-2.77	0.063		-2.95	0.052	
24-28	-2.53	0.080		-2.50	0.082	
28-38	-2.74	0.065		-2.42	0.089	
Activity Status						
In education	-0.93	0.40	-3.50***	-0.83	0.43	-4.31***
Part-time employment	-0.08	0.93	-0.19	0.27	1.31	0.98
Full-time employment	0	1		0	1	
Unemployment	0.49	1.63	2.03**	0.63	1.87	3.11***

Note: (1) Method: piece-wise constant model (2) Population: East and West Germans of the cohorts 1961–1980, who were childless in the beginning of the year 1991 (3) Cases were left-censored in the year 1991 (4) Date of birth was backdated by nine months (5) Several flag variables were added to the regressions: for activity status missing and for missing information on the month of birth (6) ****: $p \leq 0.01$ **: $0.01 \leq p \leq 0.05$ *: $0.05 \leq p \leq 0.10$ (7) Source: SOEP.

Table 2

First Birth Risks in East Germany after Re-unification (Model II)

-3.6 -2.7 -2.7 -2.7 -0.9 -0.0 -0.0 ion		р	exp(b)	t	q	exp(b) t	q	(q)dxa	4
1.17 2.53 0.029 -2.77 0.063 -2.54 0.079 -2.54 0.079 -2.24 0.079 -2.54 0.079 -2.24 0.078 -2.74 0.065 -2.24 0.078 -2.74 0.065 -2.25 0.078 -2.74 0.065 -2.25 0.078 -2.74 0.065 -2.25 0.078 -2.74 0.065 -2.24 0.078 -2.74 0.065 -2.24 0.078 -2.74 0.065 -2.24 0.078 -2.75 0.078 0.15 0.11 -2.76 0.015 0.15 0.15 -2.77 0.063 0.029 -2.26 0.078 0.015 0.015 -2.24 0.078 0.015 0.015 -2.25 0.078 0.015 0.015 -2.26 0.078 0.015 0.015 -2.27 0.029 0.015 0.015 -2.28 0.078 0.015 0.015 -2.29 0.017 0.015 0.015 -2.20 0.015 0.015 0.015 -2.20 0.015 0.015 0.015 -2.20 0.005 0.005 0.005 -2.20 0.005 0.005 0.005 -2.20 0.005 0.005 0.005 -2.20 0.005 0.005 0.005 -2.20 0.005 0.005 0.005 -2.20 0.005 0.005 0.005 -2.20 0.005 0.005 0.005 -2.20 0.005 0.005 0.005 -2.20 0.005 0.005 0.005 -2.20 0.005 0.005 0.005 -2.20 0.005 0.005 0.005 -2.20 0.005 0.005 0.005 -2.20 0.005 0.005 0.005 -2.20 0.005 0.005 0.005 -2.20 0.005 0.005 0.005 -2.20 0.005 0.005 0.005 -2.20 0.005 0.005 0.005 -2.20 0.005 0.005 0.005 -2.20 0.005 0.005 0.005 -2.20 0.005 0.005 0.005 -2.20 0.005 0.005 0.005 -2.20 0.005 0.005 0.005 -2.20 0.005 0.005 0.005 -2.20 0.005 0.005 0.005 -2.20 0.005 0.005 0.005 -2.20 0.005 0.005 0.005 -20 0.005 0.005 0.005 -20 0.005 0.005 0.005 -20 0.005 0.005 0.005 -20 0.005 0.005 0.005 -20 0.005 0.005 0.005 -20 0.005 0.005 0.005 -20 0.005 0.005 0.005 -20 0.005 0.005 0.005 -20 0.005 0.005 0.005 -20 0.005 0.005 0.005 -20 0.005 0.005 0.005 -20 0.005 0.005 0.005 -20 0.005 0.005 0.005 -20 0.005 0.005 0.005 -20 0.005 0	Baseline (age)								
1.3	15-20								
1.17 0.063 -2.54 0.072 -2.54 0.107 -2.54 0.107 -2.54 0.107 -2.54 0.107 -2.54 0.107 -2.54 0.107 -2.54 0.107 -2.55 0.078 0.108 0.108 0.15 0.15 0.15 0.15 0.15 0.15 0.15 0.15 0.15 0.15 0.15 0.15 0.15 0.15 0.15 0.15 0.15 0.15 0.15 0.15 0.15 0.15 0.15 0.15 0.15 0.15 0.15 0.15 0.15 0.15 0.15 0.15 0.15 0.15 0.15 0.15 0.15 0.15 0.15 0.15 0.15 0.15 0.15 0.15 0.15 0.15 0.15 0.15 0.15 0.15 0.15 0.15 0.15 0.15 0.15 0.15 0.15 0.15 0.15 0.15 0.15 0.15 0.15 0.15 0.15 0.15 0.15 0.15 0.15 0.15 0.15 0.15 0.15 0.15 0.15 0.15 0.15 0.15 0.15 0.15 0.15 0.15 0.15 0.15 0.15 0.15 0.15 0.15 0.15 0.15 0.15 0.15 0.15 0.15 0.15 0.15 0.15 0.15 0.15 0.15 0.15 0.15 0.15 0.15 0.15 0.15 0.15 0.15 0.15 0.15 0.15 0.15 0.15 0.15 0.15 0.15 0.15 0.15 0.15 0.15 0.15 0.15 0.15 0.15 0.15 0.15 0.15 0.15 0.15 0.15 0.15 0.15 0.15 0.15 0.15 0.15 0.15 0.15 0.15 0.15 0.15 0.15 0.15 0.15 0.15 0.15 0.15 0.15 0.15 0.15 0.15 0.15 0.15 0.15 0.15 0.15 0.15 0.15 0.15 0.15 0.15 0.15 0.15 0.15 0.15 0.15 0.15 0.15 0.15 0.15 0.15 0.15 0.15 0.15 0.15 0.15 0.15 0.15 0.15 0.15 0.15 0.15 0.15 0.15 0.15 0.15 0.15 0.15 0.15 0.15 0.15 0.15 0.15 0.15 0.15 0.15 0.15 0.15 0.15 0.15 0.15 0.15 0.15 0.15 0.15 0.15 0.15 0.15 0.15 0.15 0.15 0.15 0.15 0.15 0.15 0.15 0.15 0.15 0.15 0.15 0.15 0.15 0.15 0.15 0.15 0.15 0.15 0.15 0.15 0.15 0.15 0.15 0.15 0.15 0.15 0.15 0.15 0.15 0.15 0.15 0.15 0.15 0.15 0.15 0.15 0.15 0.15 0.15 0.15 0.15 0.15 0.15 0.15 0.15 0.15 0.15 0.15 0.15 0.15 0.15 0.15 0.15 0.15 0.15 0.15 0.15 0.15	20 - 24	-3.69	0.025		-3.53	0.029	-3.99		
ion -2.54 0.079 -2.24 0.107 -2.74 0.065 -2.74 0.065 -2.74 0.065 -2.74 0.065 -2.74 0.065 -2.25 0.078 referendal Degree	24 - 28	-2.77	0.063		-2.62	0.072	-2.98		
ree -0.93 0.40 -3.51*** -0.87 0.078 -0.93 0.40 -3.51*** -0.87 0.42 -0.98	28-38	-2.54	0.079		-2.24	0.107	-2.64	0.07	
ree - 1.17 3.23 -0.93 0.40 -3.51*** -0.87 0.42 - 3yment -0.08 0.93 -0.19 -0.12 0.89 - 3yment 0 1 0.33 1.39 0.78 - (< 3 months) 0.33 1.39 0.78 - no degree - 6degree - 6x F		-2.74	0.065		-2.55	0.078	-2.89		
ree - 1.17 3.23 ree - 0.93 0.40 -3.51*** -0.87 0.42 - syment -0.08 0.93 -0.19 0.12 0.89 - syment - 0.08 0.93 -0.19 0.89 - c 3 months) 0.33 1.39 0.78 - c 5 months) 0.56 1.75 2.03** - Recuration Recurrence Recurrence Recurrence Recurrence	Education								
ree - 0.93 0.40 -3.51*** -0.87 0.45 1.16 -0.93 0.40 -3.51*** -0.87 0.42 -0.93 0.40 -3.51*** -0.87 0.42 -0.08 0.93 -0.19	No Degree	ı			1.17		*		
-0.93 0.40 -3.51*** -0.87 0.42 -0.93 0.40 -3.51*** -0.87 0.42 -0.08 0.93 -0.19 -0.12 0.89 yment	Vocational Degree	j			0	H	1		
293 0.40 -3.51*** -0.87 0.42 293 0.40 -3.51*** -0.87 0.42 293 0.40 -3.51*** -0.12 0.89 293 0.40 -3.51*** -0.12 0.89 20 1 0 1 2 3 months) 0.36 1.39 0.78 3 Education	College Degree	Ţ			0.15		ı		
oyment -0.93 0.40 -3.51*** -0.87 0.42 oyment -0.08 0.93 -0.19 0.12 0.89 oyment 0 1 0.33 0.78 -0.36 (< 3 months) 0.56 1.75 2.03** - no degree	Activity Status								
$\begin{array}{cccccccccccccccccccccccccccccccccccc$	In education	-0.93	0.40 -3	.51***	-0.87	0.42 -3.44**	*		
$\begin{array}{cccccccccccccccccccccccccccccccccccc$	Part-time employment	-0.08		.19	-0.12	0.89 - 0.28	1		
nt	Full-time employment	0	-		0				
nt (≤ 3 months) 0.33 1.39 0.78 nt (> 3 months) 0.56 1.75 2.03** s & Education & no degree at & no degree nt & no degree	Unemployment)			0.36		1		
nt (> 3 months) 0.56 1.75 2.03** 1s & Education	Unemployment (≤ 3 months)	0.33		0.78	1		1		
as & Education & no degree & degree nt & no degree	Unemployment (> 3 months)	0.56		2.03**	Đ		1		
& no degree & degree nt & no degree	15 &								
& no degree & degree nt & no degree	In Education	1			J		-0.81	0.45	-3.09***
e e	Employment & no degree	Ĺ			F		0.83		1.78*
ee	Employment & degree	I			1		0	-	
	Unemployment & no degree	ĺ			I		1.84		4.79***
	Unemployment & degree	1			1		0.20		0.67

Note: (1) Method: piece-wise constant model (2) Population: East Germans of the cohorts 1961–1980, who were childless in the beginning of the year 1991 (3) Cases were left-censored in the year 1991 (4) Date of birth was backdated by nine months (5) Several flag variables were added to the regressions: for activity status missing, for missing information on educational attainment and for missing information on the month of birth (6) *** $p \le 0.01$ (7) Source: SOEP.

Table 3

First Birth Risks in East and West Germany after Re-unification (Model III)

	Eas	East Germans	su	Eas	East Germans	SU	We	West Germans	S
	q	exp(b)	ı,	p	(q)dxa	4	р	exp(b)	t
Baseline (age)		and the second s							
15-20	-4.13	0.016		-4.13	0.016		-4.82	0.008	
20 - 24	-3.18	0.042		-3.19	0.041		-3.51	0.030	
24 - 28	-3.00	0.050		-3.00	0.050		-3.27	0.038	
28-38	-3.03	0.048		-3.03	0.048		-3.25	0.039	
Activity Status									
In education	-0.65	0.52	-4.20***	-0.65	0.52	-4.19***	-0.61	0.54 -	-3.14***
Part-time employment	0.10	1.10	0.43	0.10	1.10	1.10 0.44	0.12	1.13	0.44
Full-time employment	0	П		0	1		0	П	
Unemployment	0.62	1.86	4.03***	0.62	1.85	4.00***	0.63	1.88	3.11 ***
Conjugal Union	0.99	2.68	8.82***	0.97	2.64	8.47***	1.27	3.5	9.07***
Activity Status (Partner)									
In Education	0.11	1.12	0.47	0.13	1.13	0.52	0.03		0.12
Full-time employment	0	-		0	-		0	-	
Non-regular employment	0.19	1.20	0.69	0.16	1.17	0.58	-0.36	0.70	-1.13
Unemployment	-0.17	0.84	-0.69	-0.13	0.88	-0.52	-0.04	0.96	-0.11
Change of Job (Partner)	É			0.09	1.09	0.58	-0.21	0.81 -	-1.04

Note: (1) Method: piece-wise constant model (2) Population: East and West Germans of the cohorts 1961–1980, who were childless in the beginning of the year 1991 (3) Cases were left-censored in the year 1991 (4) Date of birth was backdated by nine months (5) Several flag variables were added to the regressions: for missing information on the month of birth, for missing information on educational attainment, for missing information for conjugal union, for missing information on activity status of partner and for missing information on equal of partner (6) ***, $p \le 0.01$ **: $0.01 \le p \le 0.05$ *: